


US Plug



EU Plug

Size: 3.17" x 1.94" x 2.21" Size: 3.17" x 1.54" x 2.21" Size: 3.17" x 1.61" x 2.21"

FEATURES

Rev B

2-Pin Australian Plug

- Universal Input Voltage Range of Short Circuit, Over Current, and 100~240VAC
- Single Output
- US. EU. 2-Pin Australian. UK. Korea, and Argentina Plugs Available
- Optional Output Connectors Available

DESCRIPTION

- **Over Voltage Protection**
- Meets EISA 2007/DoE (VI) & EU ErP/CoC (5) for 5~6 and 8~58VDC
- Means of Patient Protection Design • UL: ES60601-1, CSA: C22.2 No. 60601-1, CB: IEC 60601-1 and EN60601-1 Safety Approvals

The WMIGMPU18 power supply series of AC/DC wall mount with interchangeable plugs offers 18 watts of output power in a compact package. This series consists of single output models with a universal input voltage range of 100~240VAC and several plug options. A US plug, EU plug, 2-Pin Australian plug, UK plug, Korean plug, and Argentinian plug are available for this series as well as optional output connectors. Each model in this series has short circuit, over current and over voltage protection while 5~6 and 5~58VDC models meet EISA 2007/DoE (VI) & EU ErP/CoC (5) standards. This series has UL: ES60601-1, CSA: C22.2 No. 60601-1, CB: IEC 60601-1 and EN60601-1 safety approvals.

MODEL SELECTION TABLE											
Model Number ⁽¹⁾	Input Voltage Range	Output Voltage	Measured at Output			Ripple Max.	Load Regulation	Output Power	Efficiency Level (DoE, CoC)	Efficie DoE	ency ⁽²⁾ CoC
WMIGMPU18X-1		5~6VDC	5	2.50A	3.00A	80mV	±5%	15W	VI, 5	>81.39%	>81.84%
WMIGMPU18X-1-1		6~8VDC	7.5	1.87A	2.50A	80mV	±5%	15W	V, 4	>79.2%	>79.2%
WMIGMPU18X-2		8~11VDC	9	1.64A	2.25A	100mV	±5%	18.04W	VI, 5	>85%	>85.45%
WMIGMPU18X-3		11~13VDC	12	1.38A	1.64A	120mV	±5%	18.04W	VI, 5	>85%	>85.45%
WMIGMPU18X-4	100~240VAC	13~16VDC	15	1.13A	1.38A	150mV	±5%	18.08W	VI, 5	>85%	>85.45%
WMIGMPU18X-5		16~21VDC	18	0.86A	1.13A	150mV	±5%	18.08W	VI, 5	>85%	>85.45%
WMIGMPU18X-6		21~27VDC	24	0.67A	0.86A	150mV	±5%	18.09W	VI, 5	>85%	>85.45%
WMIGMPU18X-7		27~33VDC	28	0.55A	0.67A	240mV	±3%	18.15W	VI, 5	>85%	>85.4%
WMIGMPU18X-8		33~58VDC	48	0.32A	0.55A	240mV	±3%	18.56W	VI, 5	>85%	>85.45%



	We reserve the right to change specifications based on technological adva	inces			
SPECIFICATION	TEST CONDITIONS	Min	Тур	Max	Unit
INPUT SPECIFICATIONS					
Input Voltage Range		100		240	VAC
Input Frequency		47		63	Hz
Input Current		0.45		0.2	A
Inrush Current	@115VAC, 25°C, Cold start		50		A
Inrush Current	@230VAC, 25°C, Cold start		90		
Leakage Current	@240VAC/50Hz			0.1	mA
OUTPUT SPECIFICATIONS					
Output Voltage			See	Table	
Line Regulation	For any input voltage change between input voltage range			±1	%
Load Regulation	Variations from minimum to maximum output current				
Output Power			See	Table	
Output Current			See	Table	
Ripple			See	Table	
Transient Response	Maximum excursion of 4% or better on all models. Recovering to 1% of final value within 500uS after a 25% step load change				
Set-Up Time	@Full Load		1000		mS
Hold Up Time	@Full Load		10		mS
Rise Time	@Full Load		50		mS
Temperature Coefficient	All Outputs		00	±0.04	%/°C
•	DTGMPU18X-1-1 Model			0.3	
No Load Power Consumption	All Other Models			0.075	W
PROTECTION				0.070	
Short Circuit Protection	Hiccup Mode		Automatic	Recovery	
	Hiccup Mode	Automatic Recovery			
Over Current Protection	Rated Output Current	110			%
	Protected by Zener Diode				
Over Voltage Protection	Rated Output Voltage	110		140	%
ENVIRONMENTAL SPECIFICA		-			
Operating Temperature		0		40	°C
Storage Temperature		-40		85	°C
Relative Humidity	Non-Condensing	5		95	%
Derating	Derated from 100% at +40°C linearly to 70% at 50°C				
MTBF	@Full Load at 25°C, Cold Start	100,000			Hours
GENERAL SPECIFICATIONS					
Avg. Efficiency			See	Table	
Withstand Voltage	From Input to Output		5656		VDC
Insulation Resistance	From Input to Output	50			mΩ
PHYSICAL SPECIFICATIONS			_		
Weight		4.	94~5.64oz	: (140~160g	g)
Ŭ	US, EU, and Korean Plug	3.17" x 1.54" x 2.21" (80.5mm x 39.1mm x 56.2mm)			
Dimensions (L x W x H)	2-Pin Australian and Argentina Plug	3.17" x 1.61" x 2.21" (80.5mm x 41mm x 56.2mm)			
	UK Plug	3.17" x 1.94" x 2.21" (80.5mm x 49.4mm x 56.2mm)			
SAFETY CHARACTERISTICS					· ·
Safety Approvals	UL: ES60601-1 ⁽⁴⁾ , CSA: C22.2 NO. 60601-1, CB: IEC 60601-1, EN: EN60601-1				
EMC	CE: EN60601-1-2 FCC Part 15/Part 18 Subpart B				

Rev B

NOTES

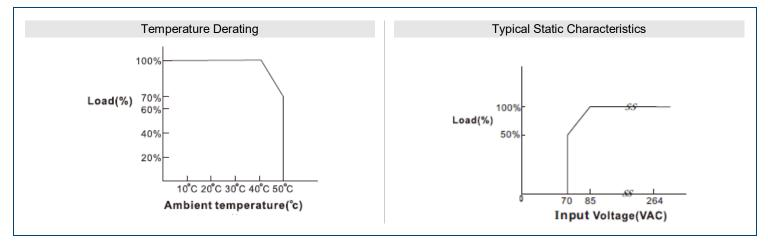
- 1. "X" in model number represents plug type. "X" can either be "U" for American plug, "E" for EU plug, "SA" for 2-Pin Australian plug, "BS" for UK plug, "KR" for Korean plug, or "AR" for Argentina plug.
- 2. Avg. Efficiency: averages the efficiency at 25, 50, 75, and 100% of max. rated output current.
- 3. Standard Output Cables: 5~5.9V: UL2468, 16AWG, 1M
 - 6~8V: UL2468, 20AWG, 4FT
 - 8~11: UL2468, 16AWG, 1M
 - 11~13: UL2468, 18AWG, 1M
 - 13~58V: UL2468, 22AWG, 5FT
- 4. This product is Listed to applicable standards and requirements by UL.

Due to advances in technology, specifications subject to change without notice.

Wall Industries, Inc. • Tel: 603-778-2300 • Toll Free: 888-597-9255 • website: <u>www.wallindustries.com</u> • e-mail: <u>sales@wallindustries.com</u>

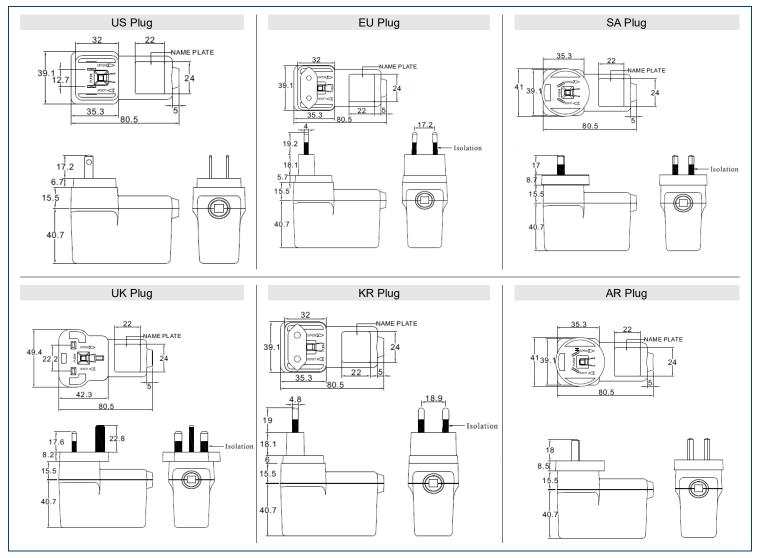


DERATING CURVES -



Rev B

MECHANICAL DRAWINGS







COMPANY INFORMATION -

Wall Industries, Inc. has created custom and modified units for over 50 years. Our in-house research and development engineers will provide a solution that exceeds your performance requirements on-time and on budget. Our ISO9001: 2015 certification is just one example of our commitment to producing a high quality, well-documented product for our customers.

Our past projects demonstrate our commitment to you, our customer. Wall Industries, Inc. has a reputation for working closely with its customers to ensure each solution meets or exceeds form, fit and function requirements. We will continue to provide ongoing support for your project above and beyond the design and production phases. Give us a call today to discuss your future projects.

Contact Wall Industries for further information:

Phone:	2 (603)778-2300
Toll Free:	(888)597-9255
Fax:	1 (603)778-9797
E-mail:	sales@wallindustries.com
Web:	www.wallindustries.com
Address:	37 Industrial Drive
	Exeter, NH 03833

©2019 Wall Industries, Inc. Specifications subject to change without notice. Wall Industries is not responsible for typographical errors. The information contained herein is for informational purposes only. This information is provided by Wall Industries and we make no representations or warranties of any kind, express or implied, about the completeness, accuracy, reliability, suitability or availability with respect to the information contained in this document for any purpose. All product and manufacturer names are trademarks or registered trademarks of their respective companies.